Influence of distribution co-efficient on radionuclide transport modelling of uranium from a tailings pond in northern Karnataka, India

> Bhavya Ravinder Elango Lakshmanan\*

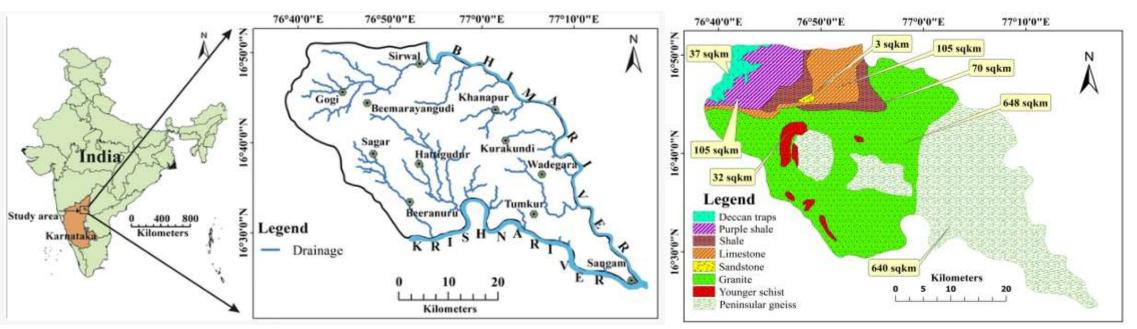
Department of Geology, Anna University, Chennai, Tamil Nadu, India







- Introduction
- Distribution co-efficient (Kd) crucial input to evaluate long-term impact of uranium migration (Elango et al., 2012; Manoj et al., 2019)
- Most contaminant transport modelling studies use Kd values reported in literature (Elango et al., 2012; Sohlenius et al., 2013)
- Study area & Geology



- Shahapur taluk, Yadgir district, Karnataka
- Uranium ore 0.2 % Medium grade
- Study area consist of 5234 sq.km
- Tailings pond 10 km apart







- **Objective-** To study the impact of field Kd values (rock) in migration of radionuclides form a proposed tailings pond area to improve reliability of model output/ Reduce uncertainty
- Methodology- Batch test



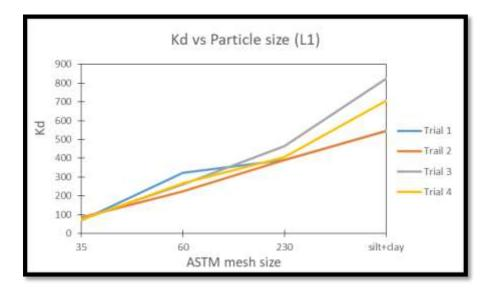
- Necessity to investigate actual geological environment since sorption occurs on intact rock in actual field conditions
- To understand impact of Kd on retardation factor model results better reliability
- Sorption studies on intact rocks as well as crushed rocks
- Conventional batch technique carried out with a S/L ratio of 1:10
- Samples placed in rotatory shaker for 72 hours (equilibrium time) in U concentrated solution
- For powdered samples, the supernatant is filtered and centrifuged in 2000rpm and checked for U concentration
- Intact sample supernatant is filtered and checked for U concentration

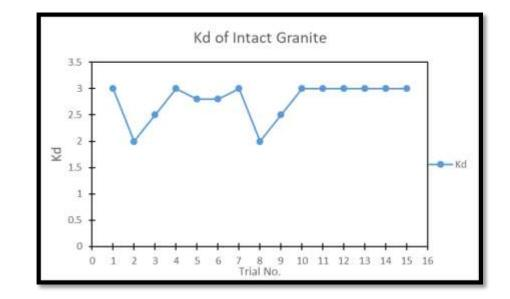






• **Discussion-** Powdered rock Kd (L1- Granite)





- Low Kd values of intact samples due to lower surface area
- Many closed pores in intact samples cannot be accessed
- Changes in pore properties changes pore connectivity reducing increasing sorption abilities
- The rock samples -main minerals are quartz, feldspar
- Retardation factor,  $R_i = 1 + \frac{K_{dil}\rho_b}{\theta}$
- The porosity and Kd values can be further applied to this formula and hence the response of the reactive transport model can be determined





