

Testing the effect of crystal growth rate on foraminiferal calcite microchemistry using Sr/Ca of individual day/night bands Elisa Bonnin¹ (elisa.bonnin@med.uni-goettingen.de), Howard Spero², Alex Gagnon¹

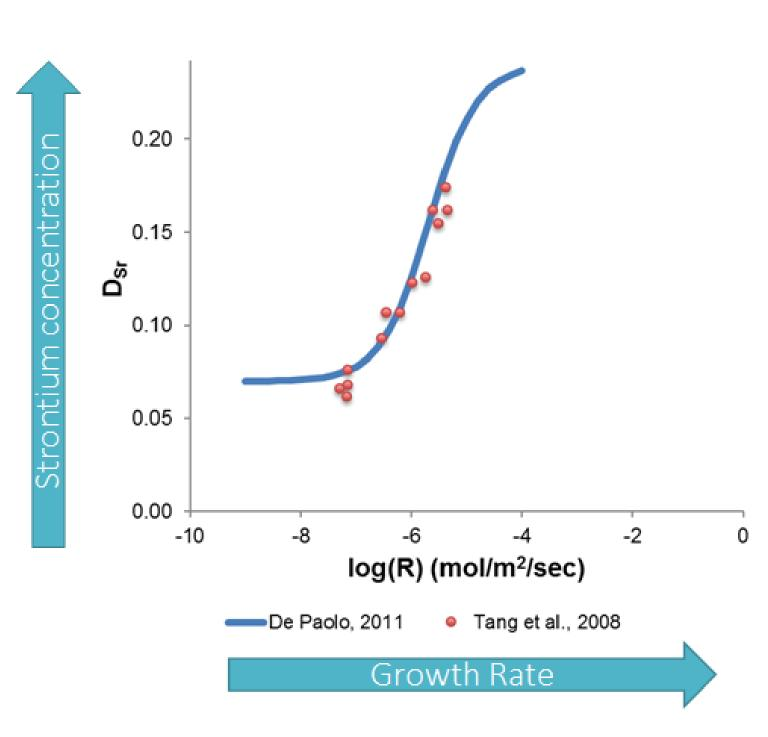
Can Kinetics Explain Geochemical Banding Within Single Foraminifera?

Banding: Many geochemical paleoproxies vary systematically on a diel cycle within single foraminifera, even when cultured at constant temperature and seawater chemistry.

- \rightarrow Can complicate proxy interpretation
- \rightarrow Rich source of new information about biomineralization and possibly climate
- \rightarrow Need to understand mechanism to use this information

Night-spiked

Growth rates in the cultured foraminifera Orbulina universa are higher during the day than during the night as recorded wthin test wall (right). Bright colors show location of ⁴³Ca day or night label. NanoSIMS image.



Sr/Ca increase with growth rate for inorganic calcite (left)

5μm

- If mineral growth kinetics controls banding, then Sr should be <u>higher</u> during the day than during the night (up to 10%)
- Possibility to use Sr/Ca as an idicator or correction for kinetic effects?
- Previous experiments don't see signal. Can we exclude kinetics or is signal obscured by analytical uncertainty?

How to Measure Composition of Micrometer Scale Bands with Precision of Solution-Based Methods?


- Adapt Isotope dilution to occur within living cultured foraminifera (Gagnon et al., 2012)
- Mixed isotope spike (Ca-Sr-Mg) labels either day or night portion of test
- Culture *O. universa* foraminifera at constant T and carbonate chemistry
- Use isotope labels to unmix composition of bulk sample after growth
- Measure isotope ratios of ¼ of a single foraminifera test using Element HR-ICP-MS and micro-FAST syringe driven sample introduction system
- Compare with NanoSIMS and ToF-SIMS analysis of skeletal banding for growth rate



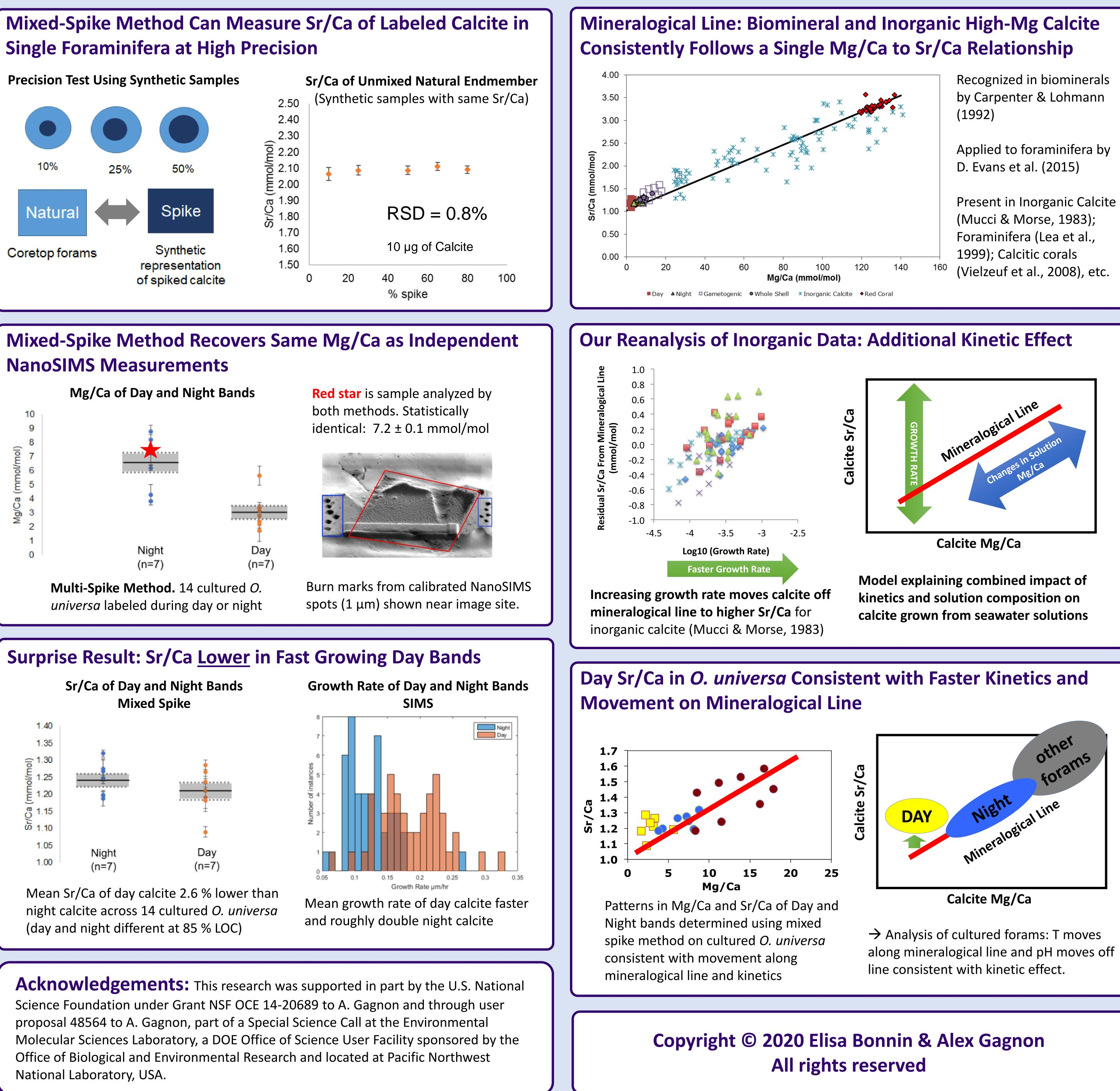
Foraminifera collected by blue-water diving

School of Oceanography, University of Washington, USA Earth and Planetary Sciences, University of California—Davis, USA

Day-spiked



Single Foraminifera at High Precision



NanoSIMS Measurements

