

EGU2020-18526

Compound-specific isotopic analysis of fatty acids in three soil profiles to estimate organic matter turnover in agricultural soils

Layla M. San-Emeterio¹, Ian D. Bull², Jens Holtvoeth², and José Antonio González-Pérez¹

1 IRNAS-CSIC. MOSS Res. Grp., Avda. Reina Mercedes, 10. Sevilla, 41012 (Spain)

2 School of Chemistry, University of Bristol, Bristol, United Kingdom

Highlights:

Soil lipids encompass substances of mainly plant or microbial origin, which encompasses biomarkers associated to soil microbial communities and soil organic matter (SOM) dynamics. Compound-specific isotope analysis (CSIA) have been used to investigate the assimilation of carbon from external inputs into SOM. In this study, we determined the distribution and δ 13C CSIA of fatty acids as dominant part of the soil lipid fraction to assess turnover times and to explore the effect of changes in agricultural practice under Mediterranean climate.







Agricultural soils have a wide potential as carbon sequestration tool via atmospheric CO₂ fixation in plant biomass and further transformation into soil organic matter (SOM).

Compound-specific isotope analysis (CSIA) and the lipid fraction composition has been used to investigate C assimilation from external inputs into SOM and land-use changes [1].

Here, soil lipids distribution and $\delta^{13}C$ CSIA is studied in order to investigate SOM dynamics under Mediterranean climate.



Experimental design



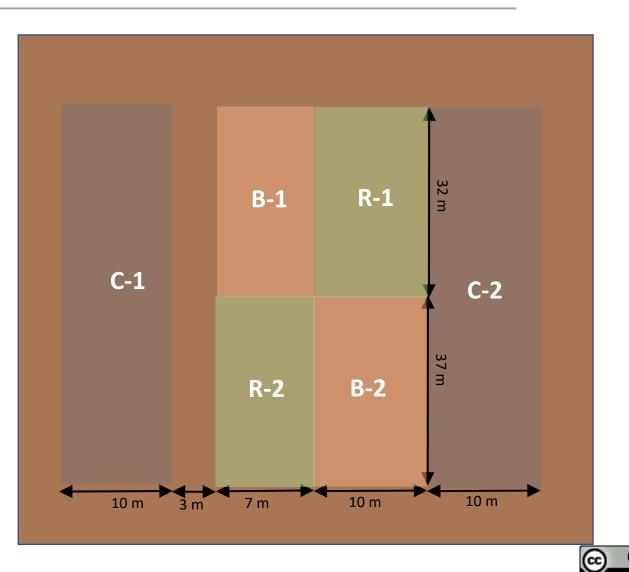


https://commons.wikimedia.org/w/index.php?curid=3944708

Soil samples were taken at "La Hampa" experimental field, located in Seville (Southern Spain).


A natural isotopic labelling experiment was conducted and started in **2016** to monitor changes from C_3 (wheat) to C_4 (maize) crops.

Three different treatments were sampled: **control plots** (C) and two different maize rotation plots, consisting in leaving the **aerial roots after harvesting** (R) and **applying shredded maize biomass to the soil surface (B)**.



Soil sampling





© Layla M. San Emeterio



TLE extraction and $\delta^{13}C$ CSIA





Extractions and further chromatographic analysis were conducted thanks to a research stay in the Organic

<u>Geochemistry Unit</u> at Univ. Bristol. Procedures are described elsewhere [2]

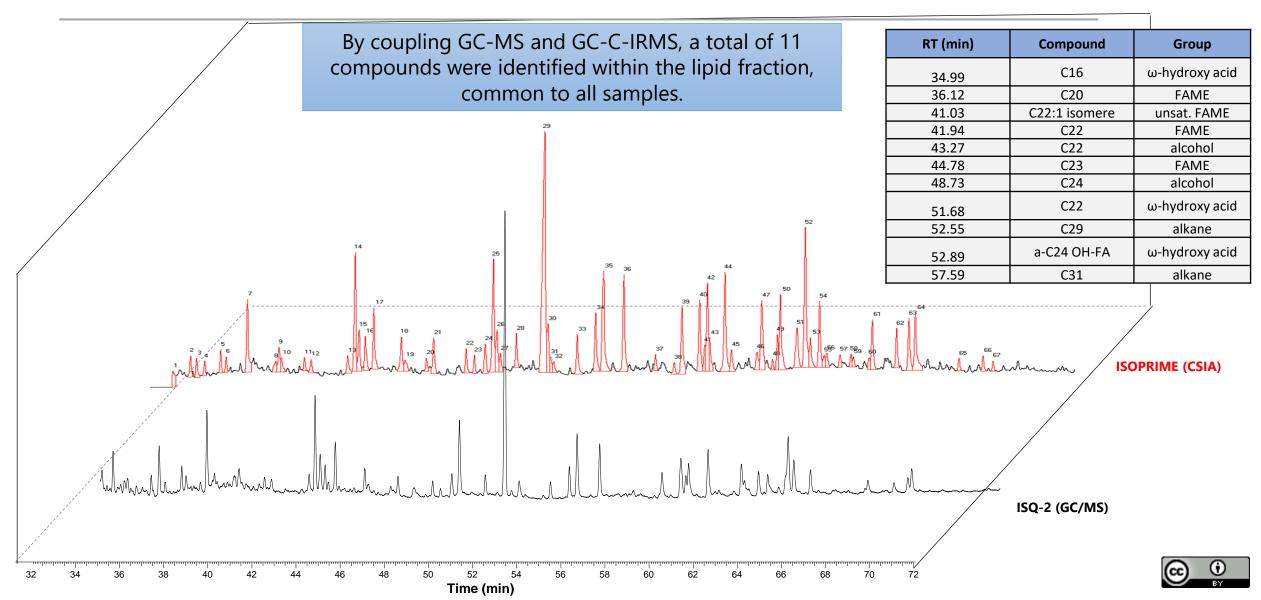
TLE were analysed by gas-chromatography combustion chamber isotope ratio mass spectrometry (GC-C-IRMS) for δ^{13} C CSIA. Compounds were identified through their mass spectra by gas-chromatography mass spectrometry (GC-MS) and quantified with a flame ionization detector (GC-FID).

Finally, the δ^{13} C values obtained were corrected for the isotopic composition of the introduced methyl group.



Results

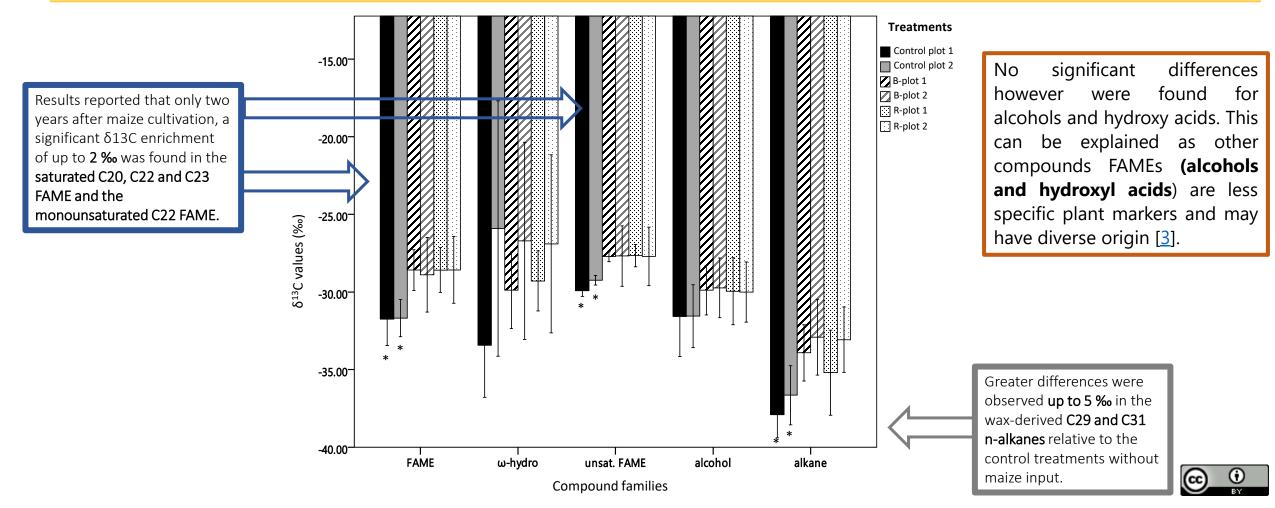




δ¹³C CSIA values



No significant differences in the isotopic composition were observed at different soil depths within treatments apart from a **slight** δ^{13} **C enrichment of 1.5** ‰ in the upper soil layer (0-5 cm) in the maize plots.



Conclusion remarks



- CSIA analyses show that lipids from agricultural soils can reveal SOM transformation, compared with the conventional bulk soil δ^{13} C analyses.
- Lipid fractions would give the most realistic results for turnover calculations based on long-chain nalkanes (C29, C31) and FAME as biomarkers.
- Soil organic matter content remained very low (< 1.3%)* over the entire duration of the experiment, with no significant differences despite the high amount of C4 biomass presumably added to the soil during the two growth periods.
- Together with the δ^{13} C enrichment observed in the maize plots, this points to high mineralization rates in these soils and implies both a rapid turnover of plant debris into the SOM.
- Variable contributions of C3 and C4 plant biomass to organic matter could be determined in highly mineralized, Mediterranean soils, as a clear differentiation between C3 and C4 plants was achieved by their respective molecular and isotopic properties.

*Data no presented in this display



Thanks for your "virtual" attention!

Deposit here any question or suggestion you may have about our research. As we do with soil samples, we'll dig into that :)

Here you have some useful references:

[1] Mendez-Millan et al (2014). Biogeochemistry, 118(1-3), 205-223. [2] Wang et al (2015). Scientific reports, 5, 11043. [3] Holtvoeth et al (2010). Biogeosciences, 7(11), 3473-3489.

Imarsan@irnas.csic.es Layla M. San Emeterio jag@irnase.csic.es José Antonio González Pérez (Lab's Head) Institute of Natural Resources and Agrobiology of Seville, Spain (IRNAS-CSIC)











© Authors. All rights reserved

