

## The influence of cover cropping on carbon sequestration and water use efficiency in an irrigated Mediterranean olive agrosystem

Ana López-Ballesteros, Sonia Chamizo, Ana Meijide, Sergio Aranda-Barranco, Enrique P. Sánchez-Canete, Andrew S. Kowalski, and Penélope Serrano-Ortiz (alpzballesteros@gmail.com)

Why is this important?

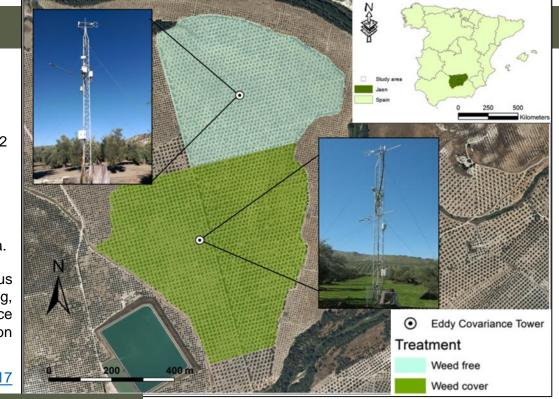
- 98% of the world's olive cultivation area is within the Mediterranean basin
- Inadequate conventional soil-management practices (intensive tillage) cause high runoff rates and soil fertility loss
- Conservation practices such as cover crops benefit soil physicochemical properties, storage of rainfall water, soil fertility and biodiversity but little is known about their effect on carbon sequestration, evapotranspiration and ecosystem-scale water use efficiency (WUE)

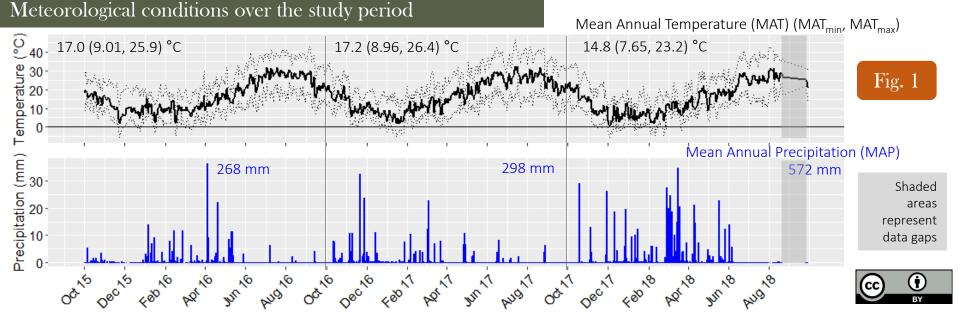
## Materials & Methods

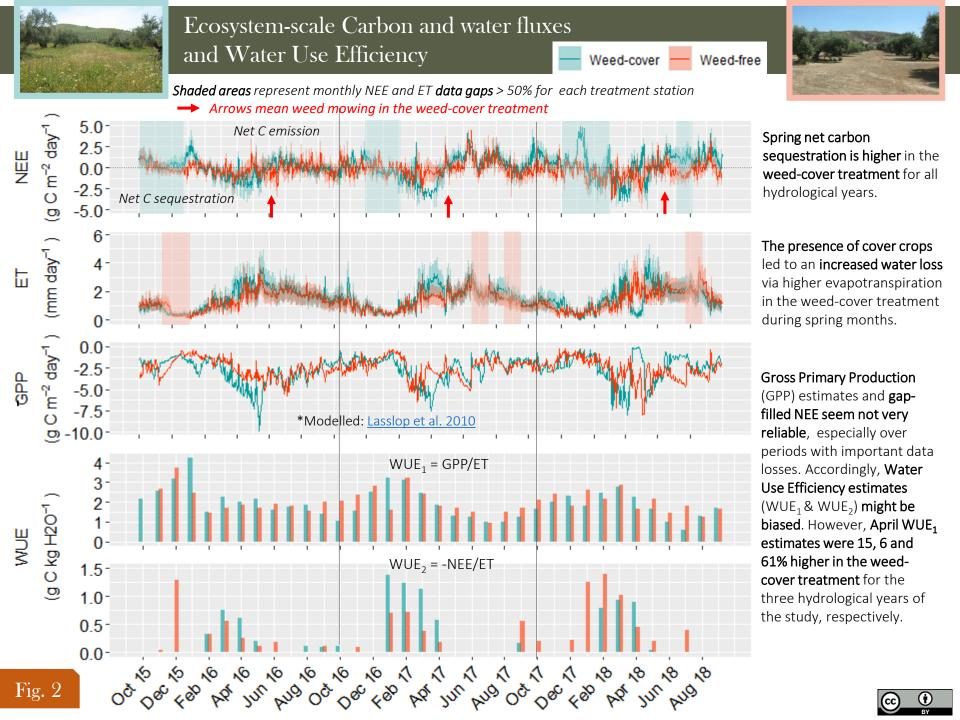
- Soil texture: Clay loam
- Soil organic matter content: 1.7 %
- · Olive trees: 80 years old; 204 trees/ha
- Drip irrigation and fertilization from February to October (32 L h<sup>-1</sup> per tree for 8 h, 3 times a week and 0.156 g NPK L<sup>-1</sup> water, every irrigation night)
- Flux data shown here correspond to gap-filled data using marginal distribution sampling technique.
- Time resolution → half-hourly meteorological and flux data.

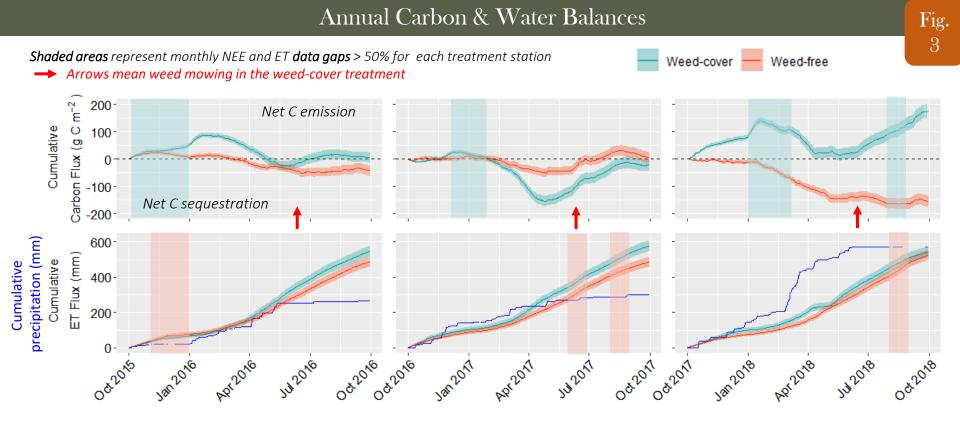
In our study, **cover crop** means maintenance of spontaneous resident vegetation cover in the alleys from autumn to spring, when these are mechanically whacked and left on the surface to avoid excessive water consumption and water competition with trees during summer.

More info: Chamizo et al. 2017



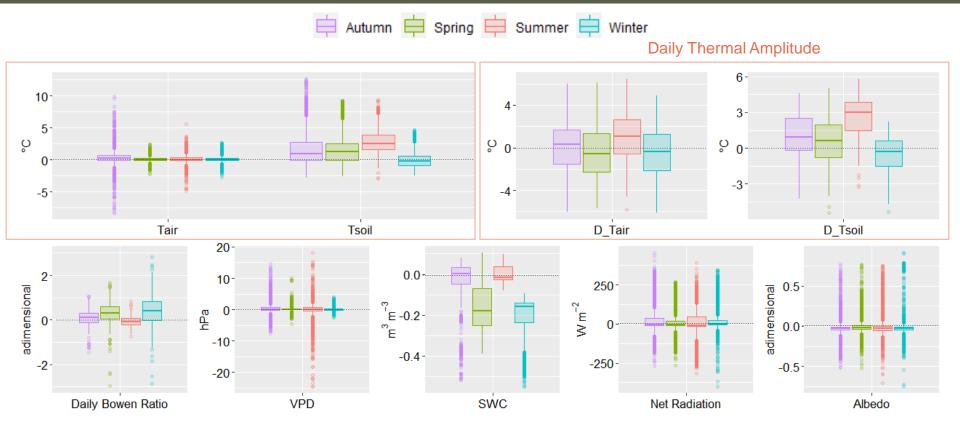






- In the studied **olive agrosystem**, there is a **remarkable inter-annual variability in annual carbon balances** estimated for the three hydrological years. In contrast, **cumulative annual evapotranspiration shows similar pattern** over the study period.
- During the first two years of the study, both treatments where close to carbon neutrality. However, annual carbon balance differed substantially between treatments over last hydrological year, when higher winter and summer C emissions were estimated for the weed-cover treatment. However, we must <u>be cautious</u> in the interpretation and take into account the data gaps.
- Despite being an irrigated system, our results suggest that **precipitation quantity and distribution may affect net carbon exchange** since the wettest hydrological year (2017-2018) showed a different pattern compared to the other two years.
- Annual evapotranspiration was 12, 19 and 3% higher in the weed-cover treatment over the three hydrological years of the study.

## **Difference** in microclimate due to cover cropping: Weed-free minus Weed-cover



- Microclimatic conditions substantially differed between treatments.
- Soil Water Content (SWC) was substantially enhanced during spring and winter (~0.2 m<sup>3</sup> m<sup>-3</sup> higher).
- Milder temperatures were registered in the weed-cover treatment during summer, when daily soil and air thermal amplitude during summer was 1 and 3 degrees higher in the weed-free treatment during summer.
- Daily bowen ratio was higher in the weed-free treatment over autumn, spring and winter.

 $^{(1)}$ 

## Future work

- ✓ track cover crop development via spectral indices
- ✓ compute crop coefficient
- ✓ use alternative gap-filling approach (decision tree)
- ✓ investigate respiratory processes and their response to rainfall events
- investigate differences in dew and runoff to explain why weed cover treatment seems to have more water input

Your ideas are more than welcome!

**Contact:** Ana López Ballesteros alpzballesteros@gmail.com