

This presentation originally intended to be an oral presentation has suffered from Corona-related restrictions, both

- at the preparation phase, and
- for the presentation.

The authors wish to thank all partners and EGU2020 participants for their understanding



PTB for Climate Sciences: Combined efforts supporting the European Metrology Network for Climate and Ocean Observation

EGU GA 2020, web presentation – originally intended to be presented as oral presentation D3587 May 5th, session CL5.7.

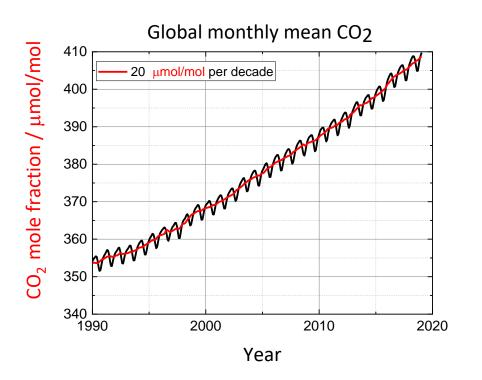
Olav Werhahn,
 Christian Monte, Steffen Seitz





CO₂ is an important greenhouse gas





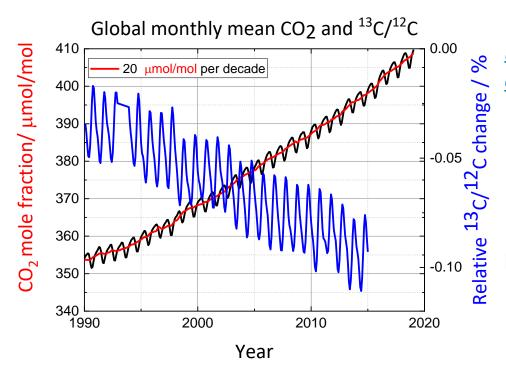


How to discriminate man-made from natural contribution in the atmosphere?



CO₂ is an important greenhouse gas





How to discriminate man-made from natural contribution in the atmosphere?

About 1.1% of CO₂ contains ¹³C isotope

Plants "prefer" ¹²C over ¹³C Fossil fuel is depleted in ¹³C Combustion produces CO₂ with less ¹³C

<u>Isotopes</u> are the key to understand sinks and sources of CO₂



Isotopic composition of CO₂



Isotopes - nuclides having the same atomic number but different mass numbers. Metrological traceability to the 51?

natural abundance:

delta-value (sub-% variations):

$$\delta^{13}C = \frac{(^{13}C/^{12}C)_{\text{sample}}}{(^{13}C/^{12}C)_{\text{reference}}} - 1$$



IAEA reference materials: NBS 18 (exhausted) IAEA 603 (replacement)





National Metrology Institutes' Input



As for example by:

- Calibration & measurement service capabilities,
 e.g. listed under the KCDB database at the BIPM (https://www.bipm.org/en/about-us/)
- Joint Research & Joint Network Projects under the European Metrology Programme for Innovation and Research (<u>EMPIR</u>)
 - the Metrology for Stable Isotope Reference Standards (<u>SIRS</u>) project
 (cf. EGU 2020 presentation I. Prokhorov et al., <u>EGU2020-221</u>, session AS5.11)
- European Metrology Networks, as e.g.
 - the EMN for Climate and Ocean Observation





Example: SIRS





"Metrology for Stable Isotope Reference Standards" ocean observation (2 M€, 3 years research project within EMPIR, HORIZON2020)

WP1:

- Static and dynamic pure CO₂ and air-CO₂ isotope reference materials
- Remeasure isotope ratios in international standards to provide data for SI traceability









WP3:

- ➤ Advance spectroscopic CO₂ isotope ratio measurements
- > Spectral line data measurements











Danish National Metrology Institute



Materials Science and Technology



PTB @ EMN COO



PTB is committed to all three sections of the EMN COO:

- Land and Earth observation by remote sensing, as represented by
 - the working group for <u>Infrared Radiation Thermometry</u> (led by Christian Monte)
- Atmosphere related metrology, as represented by the activities of
 - the working group for <u>Spectrometric Gas Analysis</u> (led by Olav Werhahn)
- · Ocean related metrology, as represented by activities of the
 - the working group for <u>Electrochemistry</u> (led by Steffen Seitz)





PTB @ EMN COO Land/Earth section



Reduced Background Calibration Facility - RBCF

Source chamber with vacuum blackbodies

VLTBB: - 170 °C to 170 °C

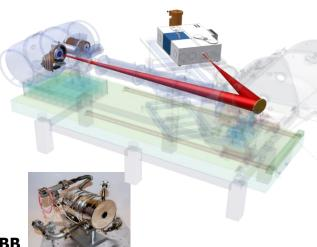
VMTBB: 80 °C to 450 °C

Sampleholder for emissivity measurements

and

LOBB: - 60 °C to 80 °C





Vacuum-

Fouriertransformspectrometer |

Detector chamber with Vacuum Infrared Radiation Standard Thermometer

VIRST

LOBB

C. Monte et. al., The Reduced Background Calibration Facility for Detectors and Radiators at the Physikalisch-Technische Bundesanstalt, SPIE Remote Sensing, Sensors, Systems, and Next-Generation Satellites XIII, 2009, 7474

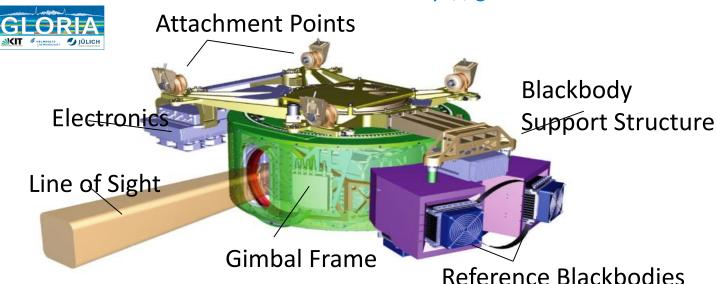
PIR PTB @ EMN COO Land/Earth section



GLORIA Gimballed Limb Observer for Imaging of

the Atmosphere

http://gloria.helmholtz.de



F. Friedl-Vallon et al., Instrument concept of the imaging Fourier transform spectrometer

GLORIA, Atmos. Meas. Tech. Disc., 2014, 7, 2301-2337









PTB @ EMN COO Atmosphere section



Metrological traceability of spectroscopy-based measurements of gaseous substances

quantities: Amount-of-Substance-Fractions / µmol/mol

TILSAM

- direct traceable results by means of the <u>TILSAM</u> method
 - applying tunable diode laser absorption spectrocopy (dTDLAS), cavity ring down spectroscopy, Fourier-transform spectroscopy
 J. Nwaboh et al., <u>EGU2020-19259</u>
- optical isotope ratio spectroscopy (OIRS) measuring
 - ¹³C/¹²C, ¹⁸O/¹⁶O isotope ratios in CO₂ and CH₄ referring to the δ-notation, cf. the presentation, I. Prokhorov et al., <u>EGU2020-221</u>
 - developing strategies for absolute and traceable isotope ratios



PTB @ EMN COO Atmosphere section



Metrological traceability of spectroscopy-based measurements of gaseous substances

- quantities: spectral molecular line data / line intensities, broadening coefficients to be provided to, e.g., to HITRAN, GEISA, etc.
- traceable line data on atmospheric relevant species: CO, CO₂, CH₄, N₂O, NH₃, H₂O
 - operating two high-resolution FT spectrometers (Bruker IFS-125) complying to TCCON standards
 - contributing to EURAMET research projects: EUMETRISPEC, HIGHGAS, MetNH3, METEOMET, MetNO2, SIRS cf. G. Li et al., <u>EGU2020-21718</u>



PTB @ EMN COO Ocean section

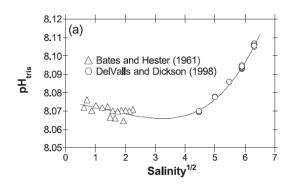


Research on the metrology of seawater salinity and pH (EMRP "Ocean")

Development of a calibration setup for high pressure salinity sensors


Coordination of international comparisons for oceanographic institutes

Consultation for oceanographic institutions on metrological issues (ISO standard for marine sensors, IOOS QA manual, IOW accreditation)





ISO/DIS 22013
Marine environment sensor
performance -- Specifications,
testing and reporting - General
requirements





PTB @ EMN COO Ocean section



Calibration of CTDs

Conductance of seawater is a function of salinity,

temperature, pressure: G(S, t, p)

Current procedure:

CTD calibration/adjustment in seawater bath

- Measurement of salinity (salinometer) and conductance signals at various temperatures
- Inversion of PSS-78 to adjust conductance signal to salinity
- Correction of pressure effects on cell constant using correction function from manufacturer

Is the effect of electrode polarization on the conductance signal the same for salinity variation as for temperature variation?

14





PTB @ EMN COO



Conclusions

- PTB is committed to the mission and goals of the <u>European Metrology</u> Network for Climate and Ocean Observation
- PTB is serving all three sections by means of three different working groups, i.e. Infrared Radiation Thermometry, Spectrometric Gas Analysis, and Electrochemistry
- Together with the EMN partners, PTB is supporting the integration of measurement science with climate and ocean observation research in three environmental themes: atmosphere, ocean, and land and earth
- For details on the EMN COO as a whole, cf. the presentation,
 E. Woolliams et al.," Metrology for Climate Sciences: The European Metrology Network for Climate and Ocean Observation, <u>EGU2020-21628</u>



Acknowledgements



Many thanks to all partners in the EMN COO

The European Metrology Network for Climate and Ocean Observation is supported by an as called Joint Network Project that has received funding from the European Metrology Programme for Innovation and Research (EMPIR) co-financed by the EURAMET Participating States and from the European Union's Horizon 2020 research and innovation programme as of the JNP-18NET04.

PTB is member of the European Metrology Network for Climate and Ocean Observation.



CLIMATE AND OCEAN OBSERVATION

https://msu.euramet.org/

https://www.euramet.org/european-metrologynetworks/climate-and-ocean-observation/

PTB acknowledges the collaboration with all partners in the EMN for Climate and Ocean Observation.

Have a nice time for everybody



Physikalisch-Technische Bundesanstalt Braunschweig and Berlin

Bundesallee 100

38116 Braunschweig

Olav Werhahn

Telefon: +49 531 592-3420

E-Mail: Olav.Werhahn@ptb.de

https://www.ptb.de/cms/en/ptb/fachabteilungen/abt3/fb-

34/ag-342.html



