



Optimizing rotation periods of forest plantations: the effects of carbon accounting regimes

GUOLONG, HOU

SUPERVISED BY DR. CLAUDIO O. DELANG,

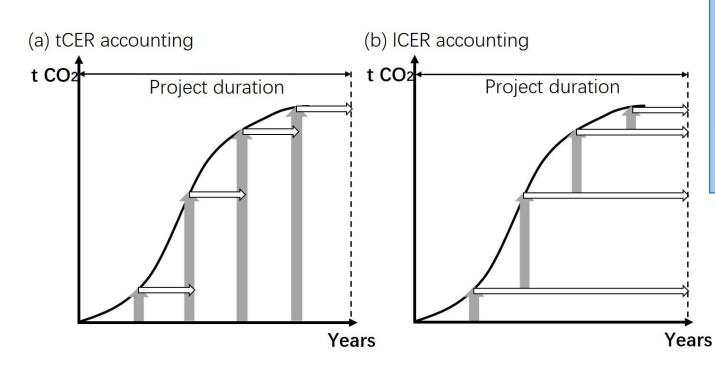
CO-SUPERVISED BY DR. XI XI, LU, PROF. ROLAND OLSCHEWSKI





1. Introduction

>Carbon accounting regimes



WSL

Two big differences i. Expiring time tCER: expire every 5 years lCER: expire at the end of a project crediting period. ii. Amount of CERs tCER: total amount of CO_2e sequestered. lCER: the additional amount of CO_2e sequestered since the last verification.

Fig. 1. Carbon offset accounting systems for afforestation projects. Grey arrows represent the number of offsets (in t CO_2) issued through time; blank arrows represent the lifetime of these CERs.







2. Research questions

Research questions:

(i) How does the value of the carbon sequestered by forests affect the optimal rotation period?

(ii) How do different carbon accounting methods (tCER and ICER) affect the optimal rotation period across different tree species and regions?

(iii) How do changes in carbon prices and discount rates influence the optimal rotation period of different plant species?







3. Methods

3.1. Estimation of timber production and Carbon Sequestration

- Stand growth models -forest biomass carbon
- Meta-analysis
- -soil organic carbon
- Regression analyses -temporal patterns of carbon sequestration

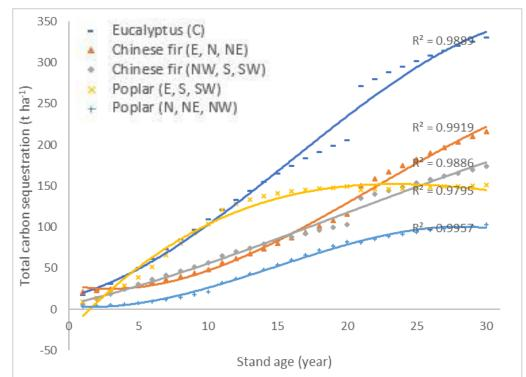


Fig. 2. Total carbon sequestered by tree biomass and soil carbon after afforestation of cropland.



Notes: C, E, N, NE, NW, S, and SW stand for China, and the eastern, northern, northeastern, northwestern, southern, and southwestern region, respectively.



3. Methods

3.2. Calculation of the optimal rotation periods

3.2.1. Collection of Economic Data

3.2.2. Modified Hartman rotation model

Costs of reforestation

Site preparation (e.g. Seedling or sapling; Insecticide; Herbicide; Fertilizer; Manual cleaning)

Forest management (e.g. Replanting; Weeding and climber cutting; Pruning)

Harvesting (Tools and machinery)

Incomes from reforestation

Revenues from timber/wood use









4. Results

4.1. Differences between tCER and ICER accounting

- > Carbon prices
- ➢ CER generation

Table 4. Carbon price and CER generated (tree biomass and soils) of different afforestation alternatives under two carbon accounting systems.

		Duration (years)					Total
		5.0	10.0	15.0	20.0	25.0	
Carbon price	ptCER (USD tCER ⁻¹)	15.0	15.0	15.0	15.0	15.0	
	pICER (USD ICER-1)	52.6	45.8	37.5	27.3	15.0	
Eucalyptus (C)	tCER (t ha ⁻¹)	179.9	377.0	614.7	859.2	1076.6	3107.3
	ICER (t ha ⁻¹)	179.9	197.1	237.7	244.5	217.4	1076.6
Chinese fir (E, N,	tCER (t ha ⁻¹)	98.4	172.5	305.7	473.5	651.0	1701.0
NE)	ICER (t ha ⁻¹)	98.4	74.1	133.2	167.8	177.6	651.0
Chinese fir (NW, S, SW)	tCER (t ha ⁻¹)	104.6	204.1	314.6	430.2	545.3	1598.7
	ICER (t ha⁻¹)	104.6	99.6	110.4	115.6	115.1	545.3
Poplar (E, S, SW)	tCER (t ha ⁻¹)	187.3	378.4	494.0	548.5	556.2	2164.4
	ICER (t ha ⁻¹)	187.3	191.1	115.6	54.5	7.7	556.2
Poplar (N, NE, NW)	tCER (t ha⁻¹)	26.7	95.8	192.8	288.9	355.5	959.7
	ICER (t ha ⁻¹)	26.7	69.1	96.9	96.1	66.7	355.5







4. Results

4.1. Differences between tCER and ICER accounting

Present value of CERs

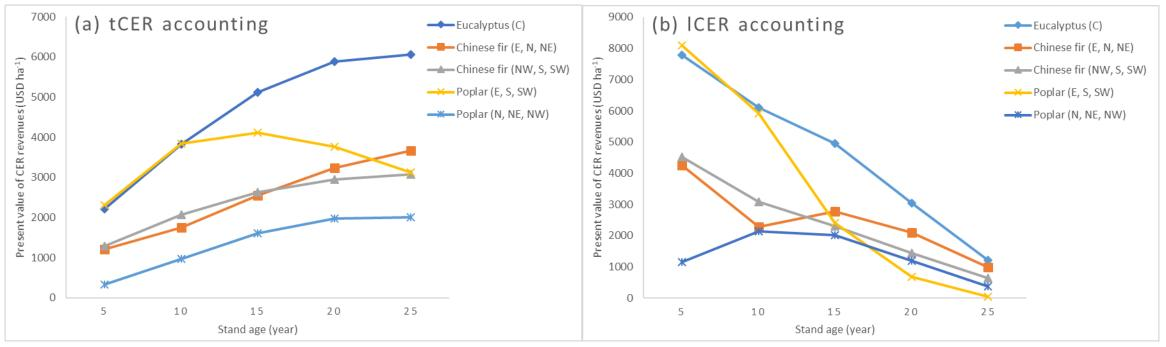


Fig. 3. Present value of CER revenues for different afforestation alternatives under two carbon accounting regimes.



Note: C, E, N, NE, NW, S, and SW stand for China, and the eastern, northern, northeastern, northwestern, southern, and southwestern regions, respectively. (Basic price = 15 USD per ton of CO₂. Discount rate = 4%)





4. Results

4.2. Optimal rotation periods under different carbon accounting regimes

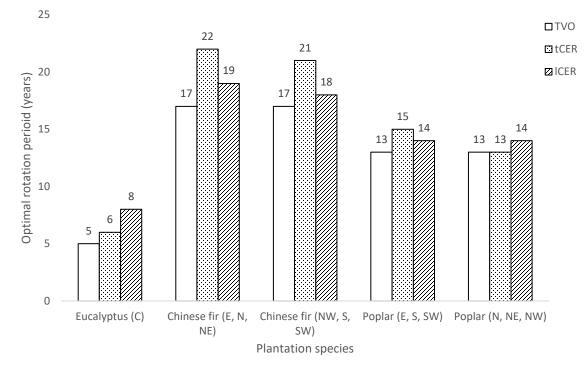


Fig. 4. Optimal rotation period for different plantation species with varying carbon accounting methods.

Note: TVO = timber value only, tCER = temporary carbon credits, lCER = long-term carbon credits. C, E,



N, NE, NW, S, and SW stand for China, and the eastern, northern, northeastern, northwestern, southern, and southwestern region, respectively. (Basic price = 15 USD per ton of CO_2 . Discount rate = 4%).





4. Results

4.3. Impact of changes in carbon prices on rotation period

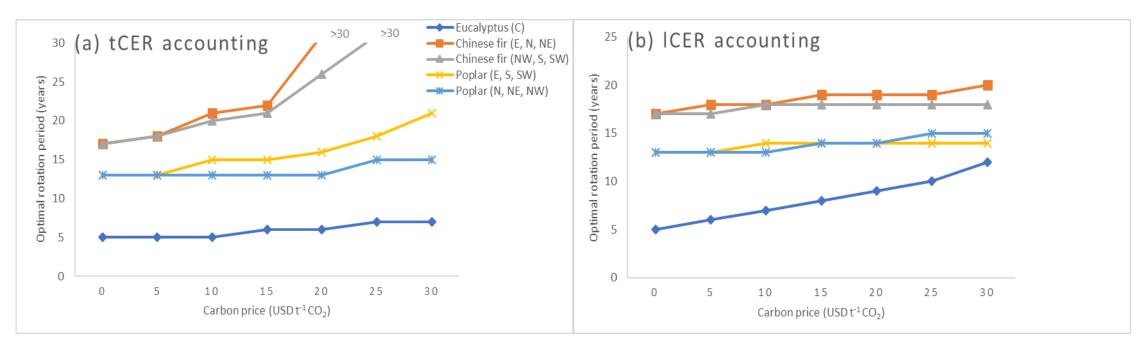


Fig. 5. Optimal rotation period varying with the increase of carbon prices under two carbon accounting method.

Note: C, E, N, NE, NW, S, and SW stand for China, and the eastern, northern, northeastern, northwestern, southern,







4. Results

4.3. Impact of changes in discount rate on rotation period

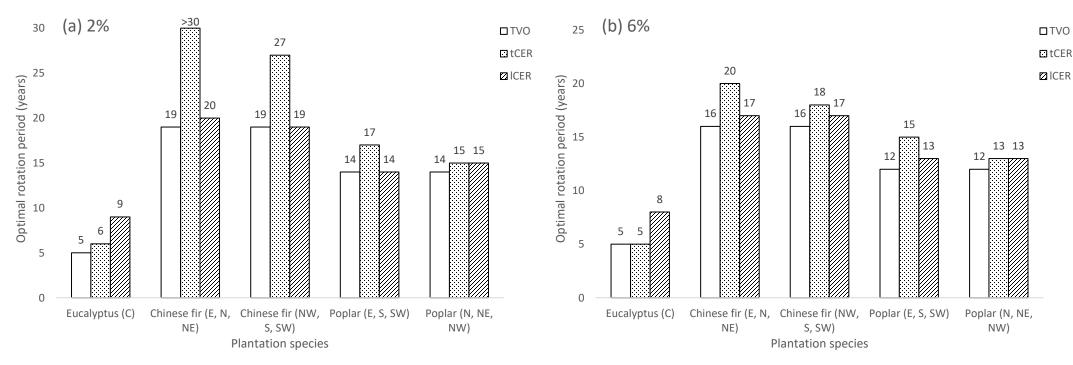


Fig. 6. Optimal rotation period under various carbon accounting methods with different discount rates.



Note: TVO = timber value only, tCER = temporary carbon credits, lCER = long-term carbon credits. C, E, N, NE, NW, S, and

SW stand for China, and the eastern, northern, northeastern, northwestern, southern, and southwestern region, respectively.





5. Conclusions

The optimal rotation period increases when considering the joint production of timber and carbon sequestration.

Carbon accounting regimes have a significant impact on the optimum rotation and on the revenue calculations.

Forest managers have an incentive to apply tCER accounting to finance slow-growing plantations, and ICER for fast-growing ones.

Carbon accounting regimes also affect the sensitivity of optimal rotation period of different plantation species to the changes of carbon prices and discount rates.

Chinese fir - highly sensitive - under tCER accounting,

Eucalyptus - most sensitive - under ICER accounting

Poplar - minimal impact - under both regimes







Thank you and welcome questions!

