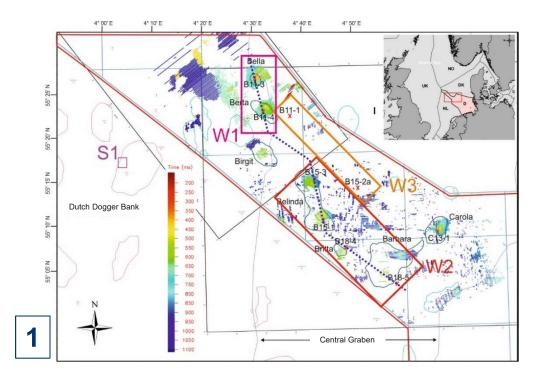
# Methane emissions from abandoned offshore wells? – First data from a 2019 research cruise to the Dogger Bank, German North Sea (Poster EGU2020-6792)

Martin Blumenberg<sup>1</sup>, Katja Heeschen<sup>2</sup>, Hendrik Müller<sup>1</sup>, Simon Müller<sup>1</sup>, Miriam Römer<sup>3</sup>, Stefan Schlömer<sup>1</sup>, Katrin Schwalenberg<sup>1</sup>

<sup>1</sup>BGR; <sup>2</sup>GFZ Potsdam; <sup>3</sup>MARUM; all Germany (contact: martin.blumenberg@bgr.de)



Working area: Central North Sea "Entenschnabel" Dogger Bank area (German EEZ). Color-codes: "bright spots" showing "shallow gas", well locations, survey areas [(boxes W1, W2, and W3), reference sites R1 and R2, and the seep area S1 in the Dutch Dogger Bank].

**Research targets**: Detection of potential seepage and flares in the vicinity of abandoned well sites and known salt diapirs

Methods: CTD/water sampler, "mini-MUC", METS, hydroacoustics (water-column imaging, multibeam bathymetry and backscatter, sub-bottom profiling), deeptowed electromagnetics (i.e. sediment resistivity) deployed with RV HEINCKE.

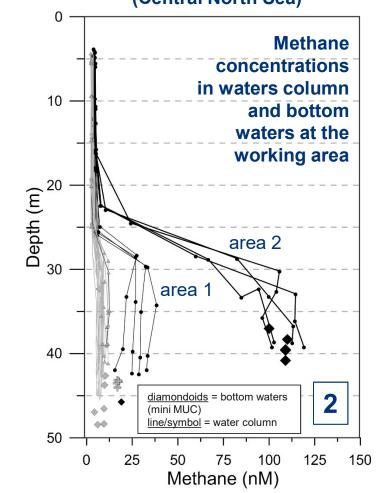
**Session BG5.2 – Methane and its fate in the Biosphere** 



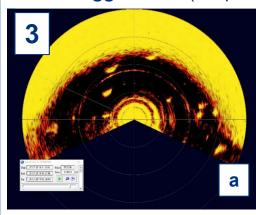


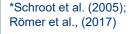
## Methane emissions from abandoned offshore wells? – First data from a 2019 research cruise to the Dogger Bank, German North Sea (Poster EGU2020-6792)

## Main working area: "Entenschnabel" (Central North Sea)



### **Dutch Dogger Bank** (seep site close to German EEZ\*)







- Proof of gas bubbles [sonar (a) and camera (b)]
- Dissolved methane in MUCbottom waters up to ~11.000 nM

#### Methane concentrations in "Entenschnabel"

- Methane background in waters below pycnocline ~ 10 nM. One area exceeding background by factor 2 (area 1) and one by 10 (area 2)
  - ~100 x lower than at Dutch Dogger seep site

#### Other observations

• Echo-sounding (e.g., background) revealed numerous gas flares in area 2

### **Preliminary conclusion**

- None of the 9 studied abandoned wells were found to release gas flares (fluctuating or low diffusive release cannot be excluded by our approach)
  - Elevated CH<sub>4</sub> and flares seem to be related to the presence of shallow gas alongside the salt diapirs [Römer *et al.* (subm.)]

**Session BG5.2 – Methane and its fate in the Biosphere** 



