♥ ♥ ♥ ♥ ♥ UNIVERSITY | ENERGY AND OF HULL | ENVIRONMENT INSTITUTE

Influence of river pattern on estuary morphology

Anne W. Baar¹, Lisanne Braat², Elena Bastianon¹, Daniel Parsons¹

¹Energy and Environment institute, University of Hull, UK. ²Utrecht University, The Netherlands

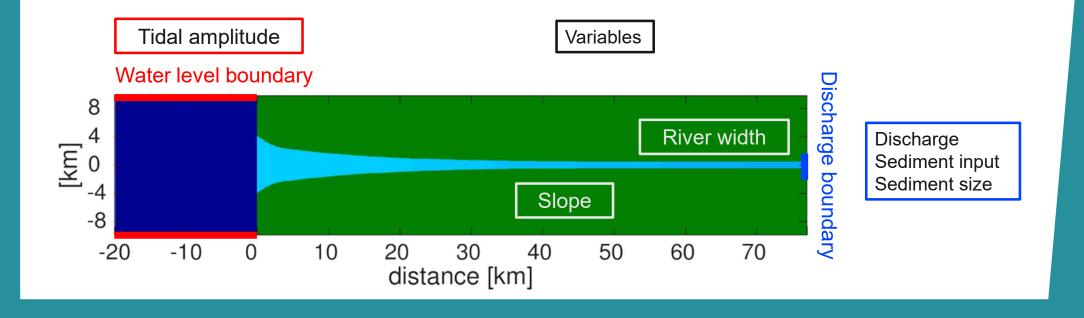




Objective:

Study fundamental effects of river pattern and discharge on morphology and sediment transport in estuaries.

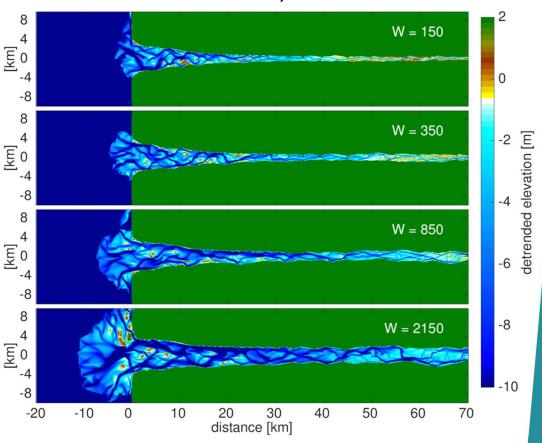
- > Delft3D 2DH model: include effect of bars and channels (and compare results with 1D).
- Long-term development: use recent knowledge on morphological calibration with transverse bed slope effect and sediment transport predictor (Baar et al, 2019)



Methodology

- Systematically increase river width (W) to ensure a change in river pattern from a single-thread to braiding river
- 4 scenarios:
 - Tidal amplitude (TA) of 2m & 3m
 - River discharge (Q) of 6.25 m³/s and 12.5 m³/s per meter river width
- $D_{50} = 0.3$ mm, S = 0.1 mm/m

 $Q = 6.25 \text{ m}^3/\text{s/m}, TA = 3m$



Hydrodynamics

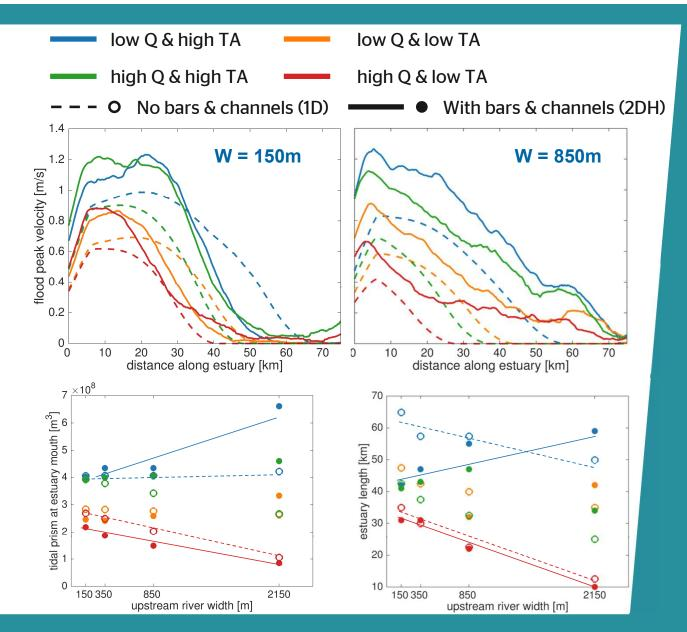
The balance between discharge and tides is significantly influenced by bar and channel formation

Low river width:

Tidal amplitude determines flood flow velocity, tidal prism, estuary length

High river width:

- Q dampens flood velocity
- Estuary length depends on balance tidal amplitude and Q

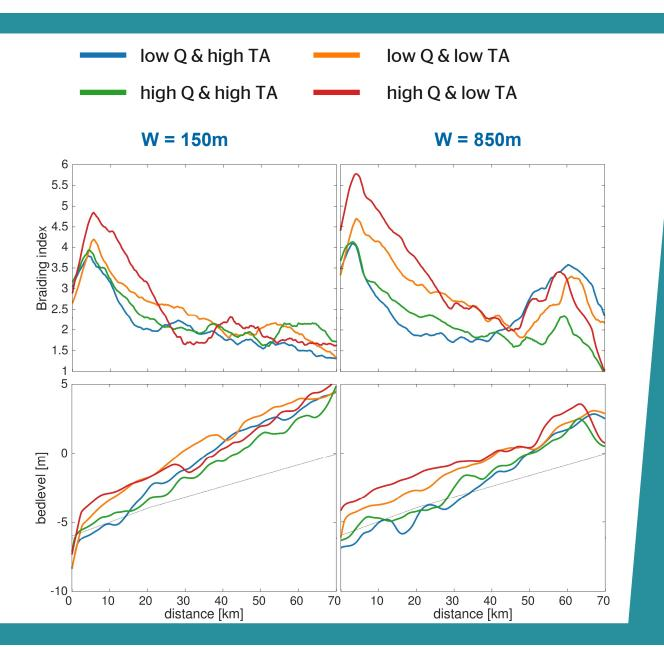


Morphodynamics

Low tidal amplitude: River width & Q influences the braiding index and depth of the estuary

<u>High tidal amplitude:</u> Morphology depends on tidal amplitude in estuary

- Average braiding index equal
- Average depth only depends on river width



Sediment transport during 1 tidal cycle

Large river discharge = hydrodynamically ebb-dominant system

Total sediment transport over 1 tidal cycle is not ebb-dominant in entire estuary when tidal amplitude is relatively high

