Understanding Attribution:

creating equitable models in the scholarly ecosystem

FORCE 2017 Research Communication and e-Scholarship Conference | Berlin, Germany

Date: Wednesday, October 25, 2017 **Time:** 3:00 – 4:30 pm (15:00-16:30) **Location:** Room 4

Join us in Google Docs: <u>https://goo.gl/HAktCs</u> On social media use hashtags: #FORCE2017, #attribution

Who we are...



Karen Gutzman Impact and Evaluation Librarian

Galter Health Sciences Library Northwestern University



Matt Carson Data Scientist Galter Health Sciences Library Northwestern University



Euan Adie Founder Altmetric



Contributors

Kristi Holmes, Northwestern University Melissa Haendel, OHSU Marijane White, OHSU

Join us in Google Docs: <u>https://goo.gl/HAktCs</u> On social media use hashtags: #FORCE2017, #attribution





Learning Objectives

- Gain an understanding of attribution and contribution in the scholarly ecosystem
- Discuss and analyze current attribution and contribution models and efforts
- Brainstorm and consider the components of a system to capture attribution and contribution
- Engage in activities that broaden understanding of the application of ontologies
- Review the work of the Force11 Attribution Working Group and discuss future efforts

Agenda

15:00 - 15:20 Review the importance of proper attribution

Proper credit for scholarly work creates a better record and inventory of expertise and experience and sets the stage for productive and trusted collaborations.

15:20 - 15:50 **Discuss the current attribution environment**

Topics to be covered include: groups in the contribution/attribution environment, their work, creating an equitable environment in the scholarly ecosystem, limitations on capturing attribution

15:50 - 16:20 **Explore attribution and credit in action**

Each group will have time to review scholarly objects and consider a basic data model for attribution.


16:20 - 16:30 Wrap up

The importance of proper attribution

Proper credit for scholarly work creates a better record and inventory of expertise and experience and sets the stage for productive and trusted collaborations.

Attribution: an imperfect model

Reviewers on hiring committees and grant funding applications usually **don't have the time to read** each publication and **assess author contributions**, and hence rely, to different degrees, **on the position of your name on the author list** for each publication.



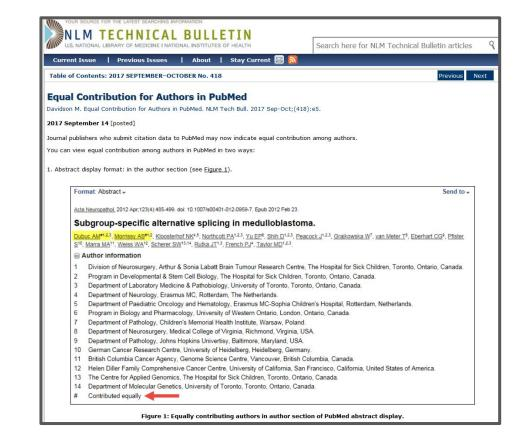
Strain under current attribution model

"The practice of explicitly giving authors equal credit is increasingly common in original research publications. Scientific journals should consider providing guidance for authors regarding this practice."

Akhabue E, Lautenbach E. "Equal" Contributions and Credit: An Emerging Trend in the Characterization of Authorship. *Annals of epidemiology*. 2010;20(11):868-871. doi:10.1016/j.annepidem.2010.08.004. Retrieved from: https://www.ncbi.nlm.nih.gov/pmc/articles/PMC2953548/

Davidson, M. Equal Contribution for Authors in PubMed. NLM Technical Bulletin. 2017;September-October (418) Retrieved from: https://www.nlm.nih.gov/pubs/techbull/so17/so17_contrib_equal_author_pub med.html

Join us in Google Docs: <u>https://goo.gl/HAktCs</u> On social media use hashtags: #FORCE2017, #attribution



Attribution gone awry (1)

Contribution to Science:

"...this study introduces Nrf2 as a **novel therapeutic target** for [Fragile X Syndrome (FXS)] and shows that restoration of this novel target appears as **promising therapeutic approach** for FXS."

Retracted Over Dispute on Author Order:

The retraction has been agreed as all authors cannot agree on a revised author order, and at least one author continues to dispute the original order. In this case, the original article is being retracted on the grounds that the journal does not have permission to publish.

Genes, Brain

Genes, Brain and Behavior (2017)

doi: 10.1111/gbb.12373

Nrf2: a novel therapeutic target in fragile X syndrome is modulated by NNZ2566

R. M. J. Deacon^{1,‡,5,*}, M. J. Hurtey^{5,§}, C. M. Rebolledo^{*}, M. Snape¹⁺, F. J. Altimiras^{1,‡‡}, L. Farías^{1,‡‡}, M. Pino[†]©, R. Biekofsky^{1+†}, L. Glass⁵ and P. Cogram^{1,5,¶1*}

¹Biomedicine Division, Centre for Systems Biotechnology, Faunhord Research Foundation, Santiago, Chile, "Gen.DDI Ltd. London, UK, ⁴Laboratory of Moleculer Neuropsychiatry. Institute of Cognitive and Translational Neuroscience (INOV), INECO Foundation, Favalaro University, National Scientific and Technical Research Council, Buenos Aires, Argentina, ⁴Division of Brain Sciences, Centre for Neuroinfammation and Neurodegeneration, Imperial College, London, UK, ⁴⁺Facultad de Clencis, Universited Addolin Otafez, Santiago, Chile, and ⁴⁺Neuren Pharmaceuticals, Bethesde, MD, USA ⁴⁺Institute Of Ecology and Biotexistry (IEB, Faculty of Science, University of Chile, Santiago, Chile ⁴⁺If NeuroDUL LP. London, UK

*Corresponding authors: Dr P. Cogram, Laboratory of Molecular Neuropsychistry, Institute of Cognitive and Tanosainoant Neuroscience (INQ/T), INECO Foundation, Faviliaou University, National Scientific and Technical Research, Couroll, Buegos Aires, Argentina. E-mail: patricle cogram/guralicom end Dr R, M. J. Descon, Laboratory of Moleculer Neurogsychiatry, Institute of Cognitive and Translational Neuroscience (INQ/T), INECO Foundation, Favorio University, Natjonal Scientific and Technical Research Council, Buenos Aires, Argentina. E-mail: robertrij.descom@gmail.com

Fragile X-associated disorders are a family of genetic conditions resulting from the partial or complete loss of fragile X mental retardation protein (FMRP). Among these disorders, fragile X syndrome (FXS) is the most common cause of inherited intellectual disability and autism. Progress in basic neuroscience has led to identification of molecular targets for treatment in FXS: however, there is a gap in translation to targeted therapies in humans. This study introduces a novel therapeutic target for FXS, nuclear factor (erythroid-derived 2)-like 2 (Nrf2), a transcription factor known to induce expression of over 100 cytoprotective genes. We also show that NNZ2566, a drug that has successfully completed a phase 2 clinical trial in FXS, is effective in modulating this target in FXS, partially reversing the FXS phenotype: NNZ2566 has a therapeutic role as Nrf2 activator. NQO1 (NAD(P)H dehydrogenase quinone 1), GST-c1 (glutathione S-transferase c-1) and EH (epoxide hydrolase) and has a knockdown effect on E-cadherin. In summary, the Nr2/ARE (antioxidant response element) pathway appears to be a novel promising therapeutic target for FXS and NN2/2566 appears to be acting as an activator of the Nr2/ARE pathway and suggests a potential benefit across multiple symptoms that could be associated with the pathboliogical processes underlying FXS.

Keywords: Autism spectrum disorder, behavior, E-cadherin, Fmr1 knockout mouse, fragile X syndrome, GST-α1, NNZ2566, NQO1, Nrf2/ARE pathway, oxidative stress

Received 01 August 2016, revised 13 November 2016 and 07 Febraury 2017, accepted for publication 07 Febraury 2017

Fragile X syndrome (FXS), the most commonly inherited form of mental retardation and the most common genetic cause of autism, is caused by the loss of the fragile X mental retardation protein (FMRP) encoded by the fragile X mental retar-(dation 1 (Fmr1) gene (Verkerk et al. 1991). The FMRP regulates neuronal RNA metabolism, and its absence or mutations in the gene leads to FXS (Hagerman 1997). Fundamental research on the Fmr1 knockout (KO) mouse (The Dutch-Belgian Fragile X Consortium et al. 1994) has provided promising insights into the cellular and molecular underpinnings of the disease, suggesting several targets for pharmacological therapies. For instance, treatments aimed at reversing a protein synthesis phenotype, through inhibition of metabotropic glutamate receptors and downstream signaling kinases such as Mitogen-activated protein kinase 1 (MAPK1) (ERK1/2), have been shown to ameliorate mutant phenotypes (Dölen et al. 2007; Michalon et al. 2012). Similarly, treatments built on the observation that the density and morphology of dendritic spines are abnormal in humans with FXS and Fmr1 KO mice have also been shown to ameliorate mutant phenotypes (Dolan et al. 2013; Havashi et al. 2007). Despite much research in these areas, there is a gap in translation to targeted therapies in humans, and an effective treatment has not vet been developed (Berry-Kravis et al. 2013). Further investigation into identifying additional therapeutic avenues for the treatment of FXS is needed.


Increased oxidative stress is a phenotypic component of FXS (Bechara *et al.* 2009; Davidovic *et al.* 2011; de Diego-Otero *et al.* 2009; El Bekay *et al.* 2007). Oxidative stress results from an imbalance between the formation and neutralization of pro-oxidants and leads to the dysregulation

Deacon, R. M. J., Hurley, M. J., Rebolledo, C. M., Snape, M., Altimiras, F. J., Farías, L., Pino, M., Biekofsky, R., Glass, L. and Cogram, P. (2017), Nrf2: a novel therapeutic target in fragile X syndrome is modulated by NNZ2566. *Genes, Brain and Behavior*. doi:10.1111/gbb.12373. Retrieved from:

http://onlinelibrary.wiley.com/doi/10.1111/gbb.12373/abstract?campaign=woletoc

Attribution gone awry (2)

Contribution to Science:



Dispute:

become a subscribe find a iob theguardian supporter news / opinion / sport / arts / life science/UK/world/business/environment/tech/UK politics/more Science

Who really made Dolly? Tale of British triumph descends into scientists' squabble

Lead researcher admits his role was overstated

Technicians complain their contribution ignored

| natu | my account e-alerts subscribe regi |
|--|--|
| EARCH JOURNAL | Go |
| | Monday 23 October : |
| Journal Home Current Issue | |
| AOP | letters to nature |
| Archive | Nature 385, 810 - 813 (27 February 1997); doi:10.1038/385810a0 |
| THIS ARTICLE + | |
| Download PDF | |
| References | |
| Export citation | Viable offspring derived from fetal and adult mammalian cells |
| Export references | I. WILMUT, A. E. SCHNIEKE [*] , J. MCWHIR, A. J. KIND [*] & K. H. S. CAMPBELL |
| Send to a friend | |
| More articles like this | Roslin Institute (Edinburgh), Roslin, Midlothian EH25 9PS, UK "PPL Therapeutics, Roslin, Midlothian EH25 9PP, UK |
| Table of Contents < Previous Next > | Fertilization of mammalian eggs is followed by successive cell divisions and progressive differentiation, first into the earl embryo and subsequently into all of the cell types that make up the adult animal. Transfer of a single nucleus at a specifi stage of development, to an enucleated unfertilized egg, provided an opportunity to investigate whether cellular differentiation to that stage involved inreversible genetic modification. The first offspring to develop from a differentiate |
| | were born after nuclear transfer from an embryo-derived cell line that had been induced to become quiescent ¹ . Using the same procedure, we now report the birth of live lambs from three new cell populations established from adult mammary gland, fetus and embryo. The fact that a lamb was derived from an adult cell confirms that differentiation of that cell did involve the irreversible modification of genetic material required for development to term. The birth of lambs from |
| | differentiated fetal and adult cells also reinforces previous speculation ^{1,2} that by inducing donor cells to become quiescer will be possible to obtain normal development from a wide variety of differentiated cells. |
| | Campbell, K. H. S., McWhir, J., Ritchie, W. A. & Wilmut, I. Sheep cloned by nuclear transfer from a cultured cell line. <i>Na</i> 380, 64–66 (1996). <u>Article PubMed ISI ChemPort </u> Solter, D. Lambing by nuclear transfer. <i>Nature</i> 380, 24–25 (1996). <u> Article PubMed ISI ChemPort </u> Gurdon, J. B., Laskey, R. A. & Reeves, O. R. The developmental capacity of nuclei transplanted from keratinized skin cel adult frogs. <i>J. Embryol. Exp. Morph.</i> 34, 93–112 (1975). <u>[PubMed ISI ChemPort </u> Quinlivan, T. D., Martin, C. A., Taylor, W. B. & Cairney, I. M. Pre- and perinatal mortality in those ewes that conceived to service. <i>J. Report Fers</i> 11, 379–390 (1966). <u>[ChemPort </u> Walker, S. K., Heard, T. M. & Seamark, R. F. <i>In vitro</i> culture of sheep embryos without co-culture: successes and perspect <i>Therio</i> 37, 111–126 (1992). Nash, M. L., Hungerford, L. L., Nash, T. G. & Zinn, G. M. Risk factors for perinatal and postnatal mortality in lambs. <i>Vet.</i> |

I. WILMUT, A. E. SCHNIEKE*, J. MCWHIR, A. J. KIND & K. H. S. CAMPBELL, Viable offspring derived from fetal and adult mammalian cells, Nature. doi:10.1038/385810a0. Retrieved from: https://www.nature.com/nature/iournal/v385/n6619/abs/385810a0.html

Attribution gone awry (2)

news / opinion / sport / arts / life

subscribe find a iob

science/UK/world/business/environment/tech/UK politics/more

Science

But the debate does not end there. One member of the Dolly team, a technician called Bill Ritchie, along with Karen Mycock, another technician, was responsible for the intricate and arduous egg and cell manipulation needed to create each clone. At the end of each day, the few successfully cloned embryos were collected and transplanted into ewes. "There were two people doing nuclear transfer that day and it could have been either who created the embryo that made Dolly," said one scientist close to the project.

theguardian

Mr Ritchie argues that his and Ms Mycock's names should have appeared on the list of authors of the 1997 research paper. Instead, the technicians both appear in the small print of acknowledgements at the end of the report's list of references.

http://bit.ly/2yGAarD

- "It's one of those scenarios. You have a hierarchy of employment and you need the job. They dictate the rest."
- Many scientists say technicians are merely doing what they are told, while the credit - the all-important name on the paper - goes to those whose intellectual thought made the research a success.
- "You get some papers where the authors haven't done a scrap of work themselves, it's all down to the technicians acknowledged at the back"
- "It all comes down to how far down the list you want to go"

Narrowly defined models cause problems

| Incentive | Intended effect | Actual effect | | | |
|---|--|--|--|--|--|
| "Researchers rewarded for increased number of publications." | "Improve research productivity," provide a means of evaluating performance. | "Avalanche of" substandard, "incremental papers"; poor methods and increase in false discovery rates leading to a "natural selection of bad science" (Smaldino and Mcelreath, 2016); reduced quality of peer review | | | |
| "Researchers rewarded for increased number of citations." | Reward quality work that influences others. | Extended reference lists to inflate citations; reviewers request citation of their work through peer review | | | |
| "Researchers rewarded for increased grant funding." | "Ensure that research programs are funded, promote growth, generate overhead." | Increased time writing proposals and less time gathering and thinking about data. Overselling positive results and downplay of negative results. | | | |
| Increase PhD student productivity | Higher school ranking and more prestige of program. | Lower standards and create oversupply of PhDs. Postdocs often required for entry-level academic positions, and PhDs hired for work MS students used to do. | | | |
| Reduced teaching load for research-active faculty | Necessary to pursue additional competitive grants. | Increased demand for untenured, adjunct faculty to teach classes. | | | |
| "Teachers rewarded for increased student evaluation scores." | "Improved accountability; ensure customer satisfaction." | Reduced course work, grade inflation. | | | |
| "Teachers rewarded for increased student test scores." | "Improve teacher effectiveness." | "Teaching to the tests; emphasis on short-term learning." | | | |
| "Departments rewarded for increasing U.S. News ranking." | "Stronger departments." | Extensive efforts to reverse engineer, game, and cheat rankings. | | | |
| "Departments rewarded for increasing numbers of BS, MS, and PhD degrees granted." | "Promote efficiency; stop students from being trapped in degree programs; impress the state legislature." | "Class sizes increase; entrance requirements" decrease; reduc graduation requirements. | | | |
| "Departments rewarded for increasing student credit/contact hours (SCH)." | "The university's teaching mission is fulfilled." | "SCH-maximization games are played": duplication of classes, competition for service courses. | | | |

"...incentives for academic scientists have **become increasingly perverse** in terms of competition for research funding, development of quantitative metrics to measure performance, and a changing business model for higher education itself."

Edwards MA, Roy S. Academic Research in the 21st Century: Maintaining Scientific Integrity in a Climate of Perverse Incentives and Hypercompetition. *Environmental Engineering Science*. 2017;34(1):51-61. doi:10.1089/ees.2016.0223. Retrieved from: https://www.ncbi.nlm.nih.gov/pmc/articles/PMC5206685/


Representing diverse contributions

Non-traditional role:

As **primary technician**, I performed human brain autopsies, whole brain hemisphere sectioning, cholinergic and immunohistochemical staining, stereological analysis and publication preparation. During the years I worked in the lab, **almost 200 papers were published, 40 of which I supplied technical expertise**.

Non-traditional outputs:

My published work in this area is modest, however I have delivered over **30 invited lectures** and served as a consultant for dozens of libraries helping them establish clinical and translational research support services. I also **teach the only formal course** dedicated to these topics at a school of information science. I have also **developed an assessment model** to help uncover meaningful outputs and indicators of impact



Benefits to the Community

- better discovery and selection of team members for team-based science
- creates a **directory of experts** that can be used for a variety of needs (treating patients, speaking at a conference or to the media, etc.)
- impartial selection and **nomination for awards** and committees
- more equitable decisions related to promotion and/or tenure

Benefits to the Individual

- increase recognition and validation of current skills and expertise
- motivation to build upon skills or **gain new skills**
- ease of **building your professional brand** (i.e. describing or explaining expertise or skills to community)
- ease of finding and **engaging your network** of colleagues and experts

Solutions from the community: Project CRediT

"The Contributor Roles Taxonomy project (Project CRediT) emerged to address recognition that the concept of 'authorship' in producing scientific scholarly output is outdated and no longer fit for purpose."

Contributor Roles

A high-level classification of the diverse roles performed in the work leading to a published research output in the sciences. Its purpose to provide transparency in contributions to scholarly published work, to enable improved systems of attribution, credit, and accountability.

Extended Description



CRediT. Casrai. Retrieved from: http://docs.casrai.org/CRediT

Force11 Attribution Working Group

"This working group was formed out of the FORCE2015 "Contribution and Attribution in the Context of the Scholar" Workshop held Sunday, January 11, 2015 in Oxford.

The goal of this working group was to work on attribution implementation for any research products (including publications, datasets, data standards, research resources, etc.)."



| | GROUPS | | NEWS + BLOGS + | EVENTS - | PUBLICATIONS + | MEDIA - | DONATE | |
|---|--------------------------------------|---|--------------------------------|----------------|-----------------------|--------------------|-------------|-----|
| OUP MENU | FO | RCE11 » Groups | Attribution Working G | oup | | | | |
| oup Home | AT | TRIBUTION | WORKING GI | ROUP | | | | |
| embers | | | | | | | | |
| orkshops/Events | DE | SCRIPTION | | | | | | |
| nks + Files | | This working group was formed out of the FORCE2015 "Contribution and Attribution in the Context of the Scholar" Workshop held Sunday. January 11 in Oxford. The goal of this working group was to work on | | | | | | |
| oogle Forum | | oution impleme arch resources, e | ntation for any resea .tc.) | rch products (| including publication | ons, datasets, | data standa | ds, |
| slendar DRCE2017 MENU ome ponsorship Opportunities | grou depe inter whe cont | This working group recognizes that authorship and contributorship, while related, are also distinct. This groups is primarily concerned with contributorship, since authorship is culturally sensitive and domain- dependent: contributorship roles are not intended to define what constitutes authorship. This group is intended to discuss and define methods to recognize all those who contribute to a project or publication, whether or not they are formally listed as authors or named in acknowledgements. Note that an individual contributor may be assigned multiple roles, and a given role may be assigned to multiple contributors. Please join us as we would like a diversity of community members from many communities to participate. | | | | | | |
| | Meli Kare Stac | AIRS ssa Haendel en E Gutzman y Konkiel i Holmes | | | | | | |

https://www.force11.org/group/attributionwg

The current attribution environment

Topics to be covered include: groups in the contribution/attribution environment, their work, creating an equitable environment in the scholarly ecosystem, limitations on capturing attribution

Activity: the current attribution environment

- 1. Split the room into small groups of 2-4 people.
- 2. Each small group will be assigned one of the attribution projects listed below.
- 3. The small group will have 10 minutes to discuss the questions provided on the next slide.
- 4. The small group will report back to the larger group when done.

- Authorship or Contributor, according to the International Committee of Medical Journal Editors (ICMJE) (<u>http://www.icmje.org/recommendations/browse/roles-and-responsibilities/defining-the-role-of-authors-and-contributors.html</u>)
- Mozilla Badges (<u>https://openbadges.org/</u>)
- LinkedIn Endorsements (<u>https://www.linkedin.com/help/linkedin/answer/31888/skill-endorsements-overview?lang=en</u>)
- Disccogs Credit List: <u>https://www.discogs.com/help/creditslist</u>
- SCoRO, the Scholarly Contributions and Roles Ontology (<u>http://www.sparontologies.net/ontologies/scoro/source.html</u>)
- NISO Alternative Metrics Working Group B "NISO Persistent Identifiers and Alternative Outputs Working Group" (<u>http://www.niso.org/publications/rp/rp-25-2016</u>)
- Force 11 Attribution Working group (<u>https://www.force11.org/group/attributionwg</u>)
- Project Credit (<u>http://docs.casrai.org/CRediT</u>)

Small group discussion questions

- 1. How is this group related to the contribution/attribution environment?
- 2. What work has this group done (currently or in the past) to contribute to the attribution environment?
- 3. How does the group's work contribute to an equitable environment in the scholarly ecosystem?
- 4. Do you feel the group's work poses any limitations on capturing attribution?
- 5. Conversely, does the group's work expand your understanding of capturing attribution?
- 6. Does the group describe the benefits of capturing attribution, and if so, how do they describe them?
- 7. Can you find any examples of their work being used in practice?

Explore attribution and credit in action

Each group will have time to review scholarly objects and consider a basic data model for attribution.

Activity: Explore attribution and credit in action

Description:

Split the room into groups of 2-4 people. Each group is given 20 minutes to explore a project and answer some provided questions.

Small group activity

Select a project:

Internet Movie Database, Full cast and crew of Star Wars IV: <u>http://www.imdb.com/title/tt0076759/fullcredits?ref_=ttco_sa_1</u> Mark Bevan's lab. Resources. <u>http://labs.feinberg.northwestern.edu/bevan/resources/index.html</u> Michael Jackson. Thriller. <u>https://www.allmusic.com/album/thriller-mw0000056882/credits</u>

Answer the following questions:

- 1. Make a list (or review an already existing list) of the roles involved with the project.
- 2. Make a list of all the objects or outputs involved with the project.
- 3. Discuss in your small group
 - a. Are there any issues related to granularity with description of roles, objects, or outputs?
 - b. In what situations should these roles be acknowledged?
 - c. What aspects of attribution are missing (or not missing) from the object(s) or output(s)?

Large group discussion questions

As a large group, answer the following questions:

- 1. Please share the roles they found in their scholarly objects.
- 2. How can we organize these roles into a hierarchy?
- 3. Are there any relationships between roles, or between roles and objects?
- 4. Please identify people who performed the roles, or consider people who were not mentioned that must have performed the roles.
- 5. In what ways would this kind of classification assist researchers?
- 6. Who else might it benefit and why?

Wrap up: model to capture attribution

Large group discussion: capturing attribution

Questions:

- 1. In your area of work, what things are given credit, or aren't given credit? What is your experience?
- 2. What are the things you think are important (to you/community) or should be present in how the ontology is created?
- 3. Are there small steps you can take, or that can be taken to move things forward?

Thank you!